

## Aprilia Shiver/Dorsoduro Radiator Guard

Installation Instructions

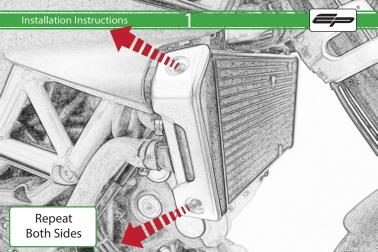
## Installation Instructions




Kit Contents PRN006731

A 4 x Rubber Bungs









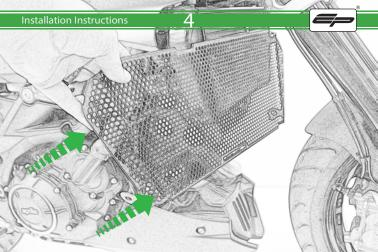


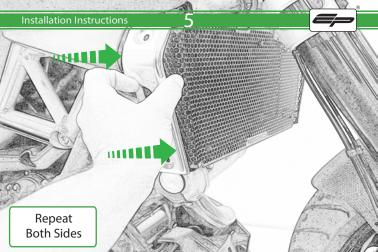


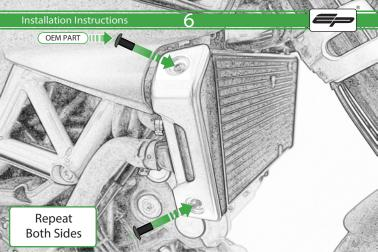


Locate round holes amongst hexagons.

Push Rubber Spacer through from the back of the guard so Hexagonal shape sts on the front face











## N ESSENTIAL CHECKS



It is recommended that periodic inspections are made to ensure that dirt and debris have not become trapped between the guard and the radiator/oil cooler. Such dirt and debris would reduce the cooling efficiency of the radiator/oil cooler.

It is recommended that periodic inspections are made to ensure that all fixings are fully tightend.





www.evotech-performance.com