

Honda CB1000R Neo Sports Cafe Radiator Guard

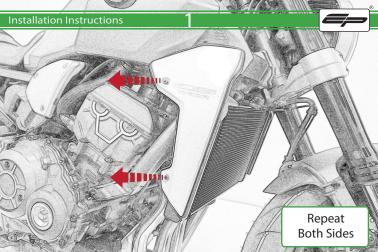
Installation Instructions



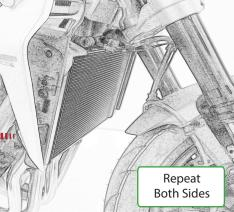
Kit Contents PRN014032

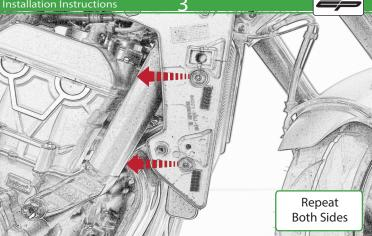
(A) 6 x Rubber Bungs





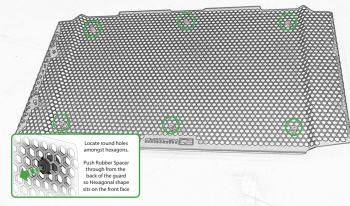
N

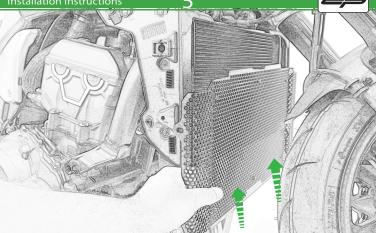











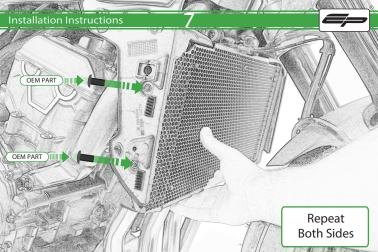








Ensure the radiator guard is located inbetween the Radiator and the plastic cover



0 100





It is recommended that periodic inspections are made to ensure that dirt and debris have not become trapped between the guard and the radiator/oil cooler. Such dirt and debris would reduce the cooling efficiency of the radiator/oil cooler.

It is recommended that periodic inspections are made to ensure that all fixings are fully tightend.





www.evotech-performance.com