

www.evotech-performance.com
Suzuki V-Strom 650 / XT
Crash Protection Instructions

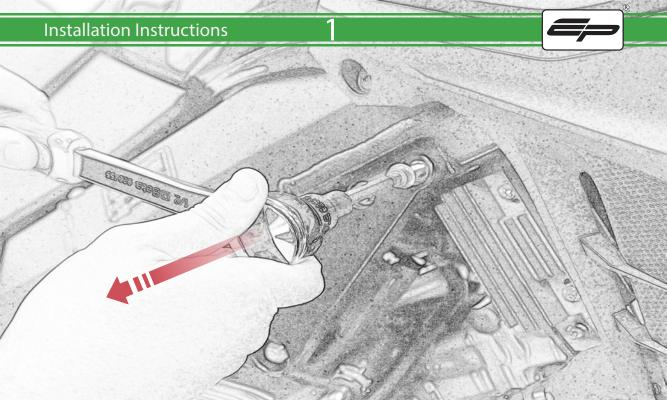
## **Installation Instructions**




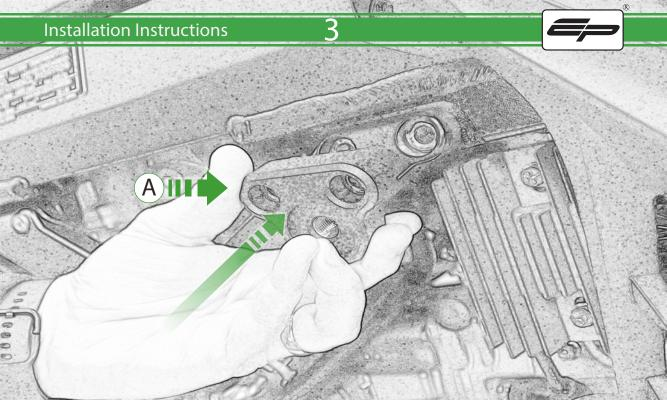
## Kit Contents PRN015152


- A 2 x Mounting Brackets
- B 2 x Bobbin Spacer
- © 2 x Poly Washer
- D 2 x Bobbin Head
- © 2 x M12 Washer
- **(F)** 2 x M12 x 105mm Caphead Bolt
- G 4 x M8 x 50mm Caphead Bolt









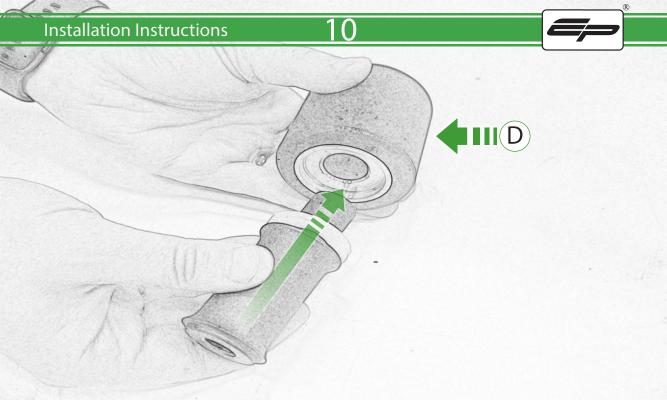


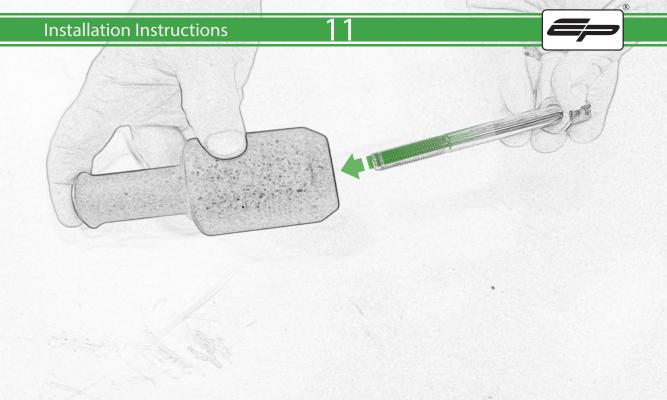


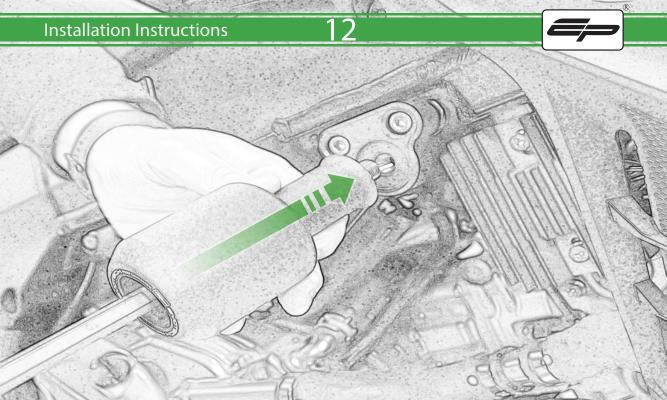


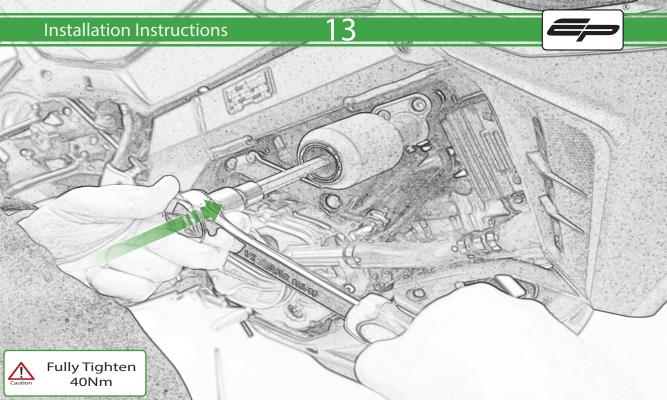














Repeat Stages

1 - 13 For Left

Hand Side





It is recommended that periodic inspections are made to ensure that all bolts are tightend to the specified torque settings.

Should the bike be involved in an accident a thorough inspection should be made and any components that have taken an impact, no matter how small, be replaced





www.evotech-performance.com